

1. Product description

- Wireless dimmable and CCT tunable
- No need install control wire and other controllers
- Two channels output, common anode
- External constant current driver
- Compatible with TIGI Remote, Scene Panel, Scene Switch,
 Sensor...
- EMC Comply with EN55015 and EN300440
- Lighting Project Solution
- CE Certificated
- 3 years warranty



T5151R

2. Functions

- Wireless Dimming and CCT tuning by RF-2.4G Controllers
- Can set the functions as CCT tunable or dimmable by remote
- Can set the rated current by remote
- Remote Groups control: 100 groups individually
- Scene Panel control
- Short-circuit protection
- No-load protection
- Surge protection voltage 2KV

The functions of driver are realized by TIGI controllers, please refer to TIGI controllers datasheet for more details.

3. Application

Residential lighting, office lighting, commercial lighting









For dimmable and tunable CCT application

4. Technical Data

For D	riv	er
-------	-----	----

TOT BITTET	
Model No.	T5151R
Rated Input Voltage	220-240V
Max Input Current	0.06A
Mains Frequency	50/60Hz
Output Voltage	6-42V DC
Output Current Range	150-350mA
Dimming Range	1%-100%
Efficiency	75%
Power Factor@full load	0.5
Life Span	20'000 hrs
Mains switching cycles	> 100'000
Ambient Temperature Ta	-20℃+45℃
Storage Temperature Ts	-20°C+80°C
Dimension	115x41x28mm

For RF-2.4G

Controllable Distance	30Meters without Obstacle
Protocol	TIGI RF-2.4G
Frequency Range	2402Mhz2482Mhz
Modulation Type	GFSK
Antenna Type	Integral antenna
Antenna Quantity	1
Antenna Gain	OdBi
Operating Temperature	-20°C+85°C

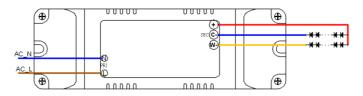


5. Standard

LVD	EN61347-2-13
<u>EMI</u>	EN55015
RED	EN300 440
RED	EN301489-1/ EN301489-3
EMS	IEC6100-3-2/IEC6100-3-3
EMS	IEC6100-4-2/ IEC6100-4-3/ IEC6100-4-4
EMS	IEC6100-4-5/ IEC6100-4-6/ IEC6100-4-8

6. Installation and Wiring

6.1 Wiring Diagram

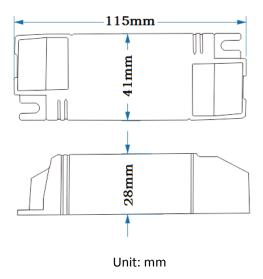


- Two channels output, common anode, C- for cool white LED,Wfor warm white LED
- Suggestion 1: make all connection as short as possible to ensure good EMC behavior.
- Suggestion 2: use 0.75-1.0mm² wire, strip length 3-5mm

6.2 Installation

- Heat dissipation must be considered before installation.
- Metal shielding is not allowed without putting the antenna out.
- Keep the drivers as far as possible away from electromagnetic interference in the surrounding environment to ensure RF controlling behavior.
- Make sure to keep mains off while installation.

7. Dimension



8. Packing data

Weight per PCS	70g
Quantity/Carton	100PCS
Weight per Carton	8KG
Size of Carton	35cm*30cm*22cm

The packing data is for reference, the exact data subjects to the packing requirement of customers.

9. All models and specifications

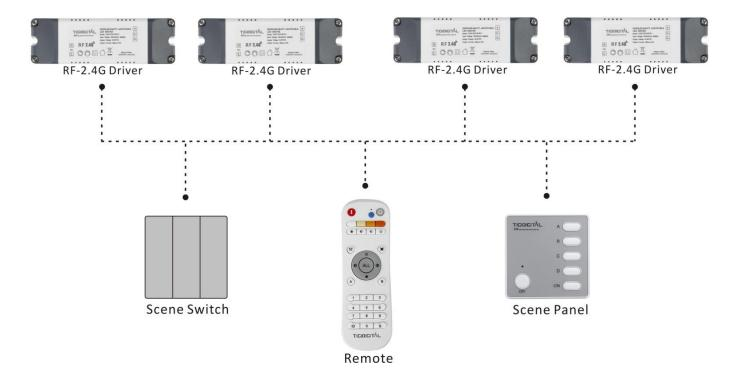
T5151R is the general series number, it includes the following models:

Model Number	Input Voltage/V	Max Input Current/mA	Input Power/W	Output Voltage/V	Output Current/mA	Max Output Power/W	Max Output Voltage/V
T5151R -0150	220AC	33	7.2	36V	150	5.4	50
T5151R -0200	220AC	44	9.6	36V	200	7.2	50
T5151R -0250	220AC	55	12	36V	250	9	50
T5151R -0300	220AC	65	14.4	36V	300	10.8	50
T5151R -0350	220AC	76	16.8	36V	350	12.6	50



10. System Structure

RF-2.4G Lighting System



Note

- TIGI reserves the right to make changes or corrections to the products at any time without notice. Customers should verify the datasheets
 are current and complete before placing order.
- The improvement of our products is endless, we will be always trying our best to provide better products for our customers.
- All the contents above are only for reference, The actual parameters are based on the approval sheet of our company.